Exploded View Drawing and Parts List

Model: TC-X152VE-NPT

Model Number: **8E00025MN**

Serial Number:

Service Code:

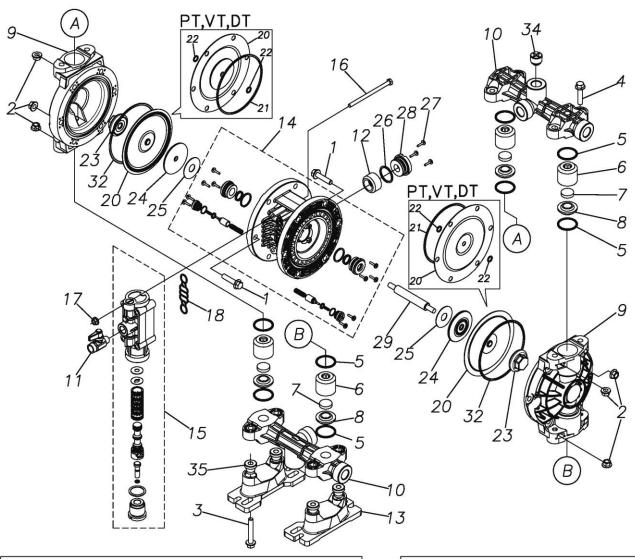
The part list and exploded view drawing as attached below indicate the full list of parts for the above mentioned pump model.

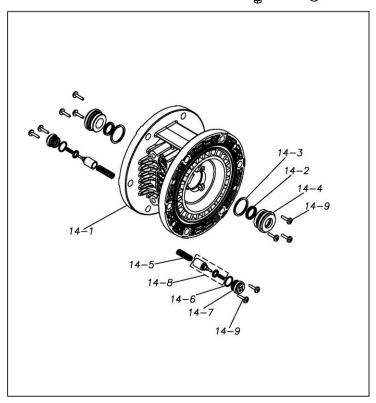
When ordering parts take care to select the correct model pump and required parts. Also be aware that models may change over time as improvements are made so cross-referencing the pumps serial number assembly date and service code are also recommended.

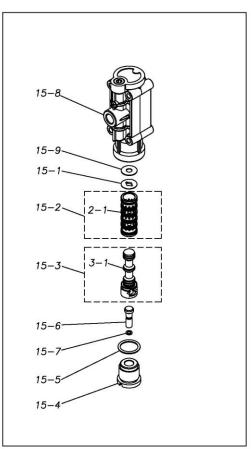
If you require specific spare parts you can also use this form to place your order.

For more information specific to your pump please refer to the pumps Service Book and Operation Manual available separately.

Please contact your Pump Distributor directly for more information.







Ref.No.	Parts No.	Description	Parts Component	Remark	Order Qty
1	9B2210845	BOLT M8 × 45	12		
2	9N2210800	NUT M8	20		
3	9B2210850	BOLT M8 × 50	4		
4	9B2210835	BOLT M8 × 35	4		
5	9S1EP0029	O RING P-29	8		
6	1E20013KB	VALVE STOPPER	4		
7	1E20031TM	FLAT VALVE	4		
8	1E20014KB	VALVE SEAT	4		
9	1E20016KB	OUT CHAMBER	2		
10	1E20017KN	MANIFOLD	2		
11	1E90002MN	BALL VALVE	1		
12	1E30033MB	SILENCER	1		
13	1E30059MB	BASE	2		
	1E10001MK	BODY ASSEMBLY			
14			1		
14-1	1E30014MB	BODY	1		
14-2	9S2BA0014	PACKING O RING B-22	2		
14-3	9S1BP0022	O RING P-22	2		
14-4	1E30019MM	THROAT BEARING	2	The parts of #14 are available with a set as	-
14-5	1E30024MM	SPRING O RING S-12.5	2	[1E10001MK:BODY ASSEMBLY]. This is also available individually.	
14-6	9S1B90000		2	avaliable individually.	-
14-7	1E30020MB	PILOT VALVE ASSEMBLY	2		-
14-8	1E10003MK	PILOT VALVE ASSEMBLY	2		-
14-9	9T7224014	SCREW M4 × 14	10		
15	1E10002MN	MAIN VALVE ASSEMBLY	1	The parts of #15 are available with a set as [1E10002MN:MAIN VALVE ASSEMBLY]. This is also available individually.	
15–1	1E30025MB	CUSHION	1		
15-2	1E10004MK	SLEEVE ASSEMBLY	1		
15-2-1	9S1BA0018	O RING AS568-018	6	The parts of #15-2 are available with a set as [1E10004MK: SLEEVE ASSEMBLY]. This is also available individually.	
15-3	1E10005MK	C SPOOL ASSEMBLY (Looped C®)	1	The parts of #15 are available with a set as [1E10002MN: MAIN VALVE ASSEMBLY]. This is also available individually.	
15-3-1	1E30031MM	SEAL RING	5	The parts of #15-3 are available with a set as [1E10005MK: C SPOOL ASSEMBLY (Looped C®)]. This is also available individually.	
15-4	1E30026MM	CAP	1		
15-5	9S1BP0024	O RING P-24	1		
15-6	1E30027MM	RESET BUTTON	1	The parts of #15 are available with a set as	
15-7	9S1BP0005	O RING P-5	1	[1E10002MN:MAIN VALVE ASSEMBLY]. This is also available individually.	
15-8	1E10006MN	VALVE BODY ASSEMBLY	1	available iliuividualiy.	
15-9	1E30040MM	CUSHION SUPPORT	1		
16	9B1290600	BOLT M6 × 100 × 30	4		
17	9N2210600	NUT M6	4		
18	1E30017MB	VALVE BODY GASKET	1		
20	1E20028EB	DIAPHRAGM	2		
23	1E20034KB	CENTER DISK	2		
24	1E30022MB	CENTER DISK	2		
25	1E30023MB	CUSHION	2		
26	9S1BP0026	O RING P-26	1		
27	9T7224014	SCREW M4 × 14	3		
28	1E30021MP	BUSHING	1		
29	1E20008MM	CENTER ROD	1		
	9S1EG0110	O RING G-110			
32	301EGUIIU	5.414 4 110	2		

Ref.No.	Parts No.	Description	Parts Component	Remark	Order Qty
33	1H90001MB	SEAL TAPE	1		
34	1E20015KN	PLUG	4		
35	1H30058MB	SPACER	4		

